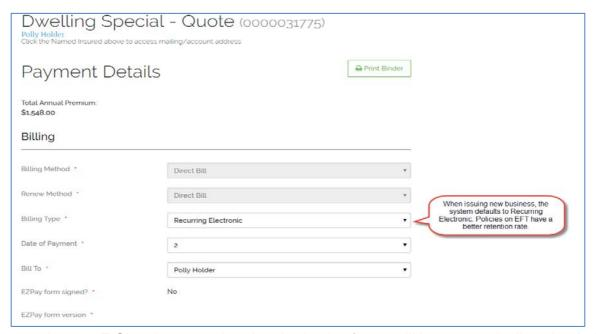


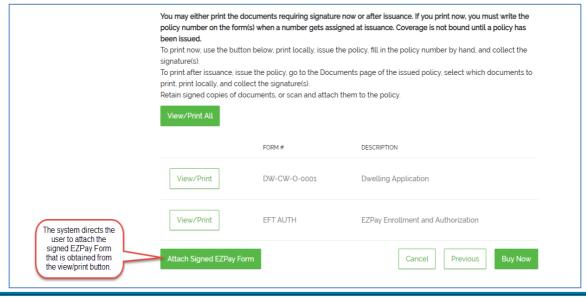


American Modern is focused on obtaining updated EZPay Forms that connect to a traceability database. This will allow a seamless conversion from modernLINK to AMsuite for existing EZPay customers, and ensures EZPay customers do not lapse in EZPay automatic payments. The process for AMsuite and modernLINK is outlined in this job-aid.

AMsuite new business



If customer elects to E-Sign then completed authorization forms will be automatically uploaded to the system. If they elect Traditional Signature, follow the steps below.







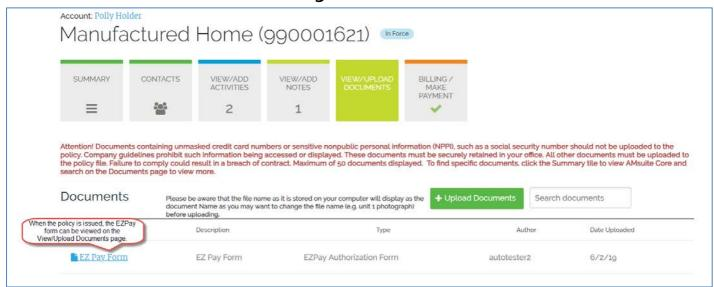
Polly Holder	red Home - Qu ove to access mailing/account address	, ,
a social security number shot accessed or displayed. These the policy file. Failure to comp documents, click the Summa Documents	ald not be uploaded to the policy. Compa e documents must be securely retained in oly could result in a breach of contract. M ry tile to view AMsuite Core and search of e aware that the file name as it is stored on you	r computer will display as the
documen uploadino	t Name as you may want to change the file na 3.	me (e.g. unit 1 photograph) before
Туре	EZPay Authorization Form	•
Form Name *	EZ Pay Form.docx	
EZ Pay Form Version *		Choose EZPay form version. Form revision date can be found on the bottom of the form.
		the bottom of the follin.

If user tries to attach a form with the 10-15 version date selected, a warning message in bold red font shall display: 'Action Required: This form version is no longer valid.' Please provide your insured with their activation code located on the Billing page and refer them to www.amig.com/mypolicy to complete a new EZPay authorization form.'

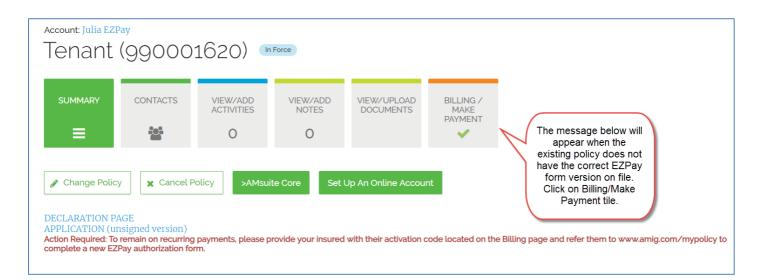
Note: Only forms with revision dates of 05-18, 02-19 and RE04-19 are current and acceptable.





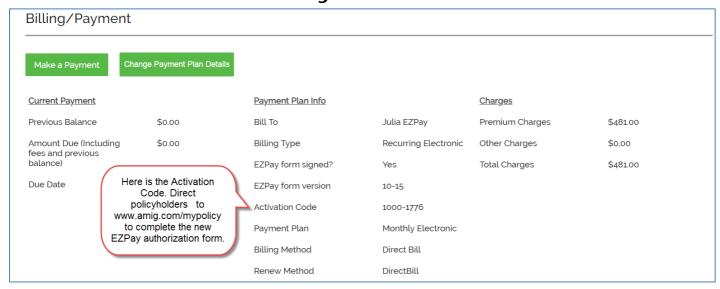


AMsuite existing business





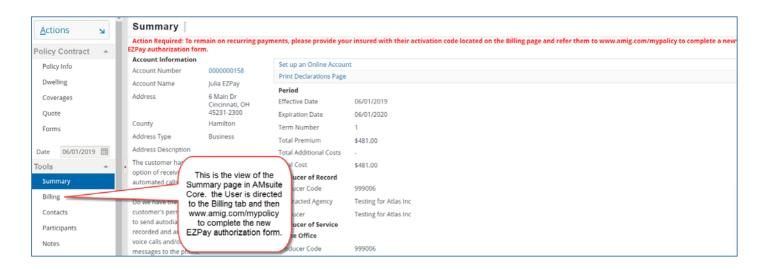








AMsuite Core-existing policies



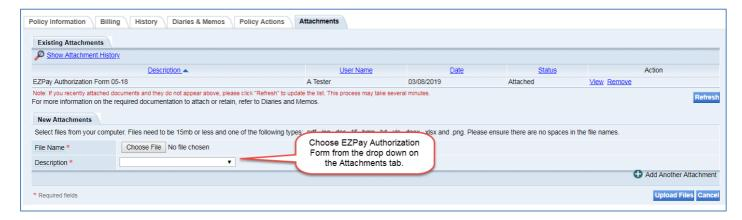


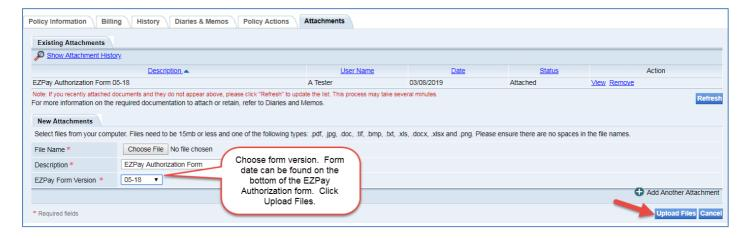




modernLINK Motorcycle & Collector Vehicle











modernLINK Dwelling and Manufactured Home

In modernLINK, prior to issuance, the EZPay form is obtained from the Print icon located on the olive colored bar at the top of the summary page. The policy must be issued before the EZPay form can be uploaded. It is uploaded on the Summary page.

